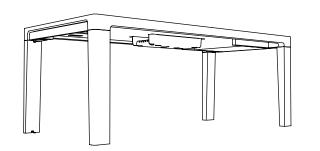
Spell

## **SHIFT SERIES**

Product Specification Sheet



This document contains technical informtion about the Shift Series





## Description

The SHIFT Table merges everyday living and working for the entrepreneurial nomad. When you want to switch quick and easily between work and personal surrounding but 'connected'.

The design of the table oozes "authentic modernism" using subtle lines to create an array of hidden functions.

Despite the increasing battery life of our notebooks, tablets and smart phones, it is still indispensable to keep them charging regularly, making those sloppy-looking cables unavoidable in your interior.

The Shift Table helps you keep unattractive cables out of sight while your devices can stay within reach, safely and effortlessly recharging in their own hidden place.

### **Specifications**

Tabletop Premium Solid Wood 40mm

Base Premium Solid Wood

Accessible electrification Various options

Including felt gliders

Pre assembled: No

## **Materials**

Solid premium Oak, Walnut or ash wood

Oiled or stained colours and finished in satin matt lacquer

## Customizable

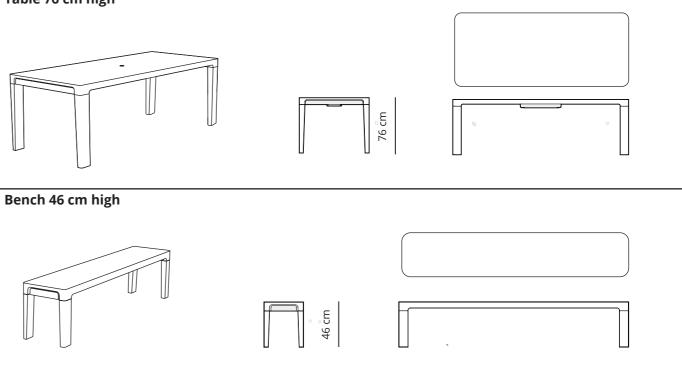
View the full color overview on our website or download the material information sheet.

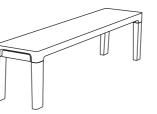
The complete Shift Series offers a broad range of furnishing options for both private and public spaces. The Shift models can be equipped with electrification applications, such as wireless charging or powersupply.



# Configurations

Table 76 cm high







Jpell

All our solid wood tables and benches are made to measure and can be manufactured in (all) custom sizes.





Table

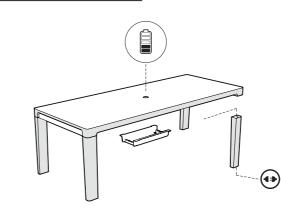
Length: 160cm x Width: 95cm x Height: 76cm Length: 180cm x Width: 95cm x Height: 76cm Length: 200cm x Width: 95cm x Height: 76cm Length: 220cm x Width: 95cm x Height: 76cm Length: 240cm x Width: 95cm x Height: 76cm Length: 260cm x Width: 95cm x Height: 76cm Length: 280cm x Width: 95cm x Height: 76cm Length: 300cm x Width: 95cm x Height: 76cm Length: 320cm x Width: 95cm x Height: 76cm

#### Bench

Length: 150cm x Width: 40cm x Height: 46cm Length: 170cm x Width: 40cm x Height: 46cm Length: 190cm x Width: 40cm x Height: 46cm Length: 210cm x Width: 40cm x Height: 46cm Table 'Standard'

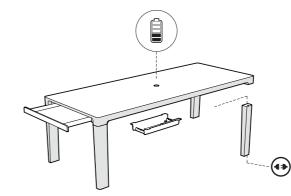


#### Table 'Electrification package'



All our solid wood tables are made to measure and can be manufactured in (all) custom sizes.

Table 'Electrification package' incl. drawer



+ WIRELESS CHARGING

+ CABLESLOT/CANAL IN LEG

+ CENTRAL HUB

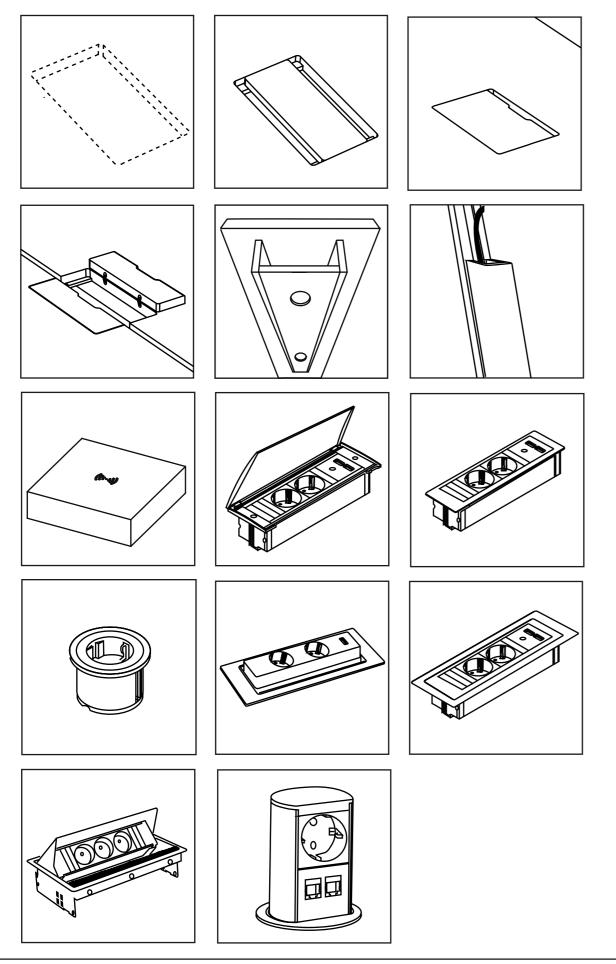
Spall

+ 1 SIDE DRAWER + WIRELESS CHARGING


+ CENTRAL HUB

+ CABLESLOT/ CANAL IN LEG

# Cable management & electrification options



# Configurations





# **Case studies**






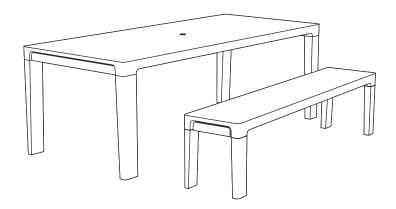
	Jpell	



Spell | SHIFT SERIES



Spell



## SU<u>PPO</u>RT

We are here to help. If you have any questions, please don't hesitate to contact us.

#### E<u>-MAI</u>L

info@spell-furniture.com

#### PHONE

+31 (0) 344 842765

